# V23079A1006B301 ✓ ACTIVE

# Axicom | Axicom P2 Signal Relay

TE Internal #: 2-1393788-0


Signal Relays, 220 VDC Contact Voltage, 250 VAC Contact Voltage, 602 mW Coil Power (DC), PCB-THT, PCB-THT, 24 VAC Coil Voltage,

Axicom P2 Signal Relay

View on TE.com >





Relays, Contactors & Switches > Relays > Signal Relays > Small Signal Relay, Axicom P2 Standard











Contact Voltage Rating: 220 VDC

Signal Relay Coil Power Rating (DC): 602 mW

Signal Relay Mounting Type: PCB-THT Signal Relay Terminal Type: PCB-THT

All Small Signal Relay, Axicom P2 Standard (84)

# **Features**

### **Product Type Features**

Relay Type	P2 Relay V23079
Relay Style	P2 V23079 Relay
Product Type	Relay
Electrical Characteristics	
Coil Power Rating Class	100 – 150 mW
Actuating System	DC
Insulation Initial Dielectric Between Open Contacts	1000 Vrms
Contact Limiting Short-Time Current	2 A
Insulation Initial Dielectric Between Contacts and Coil	1500 Vrms
Insulation Creepage Class	1.5 – 3 mm
Insulation Initial Dielectric Between Coil/Contact Class	1000 V – 1500 VA
Voltage Standing Wave Ration (HF Parameter)	1.04 @ 100MHz, 1.4dB @ 900MHz
Insulation Initial Dielectric Between Adjacent Contacts	1000 Vrms



Power Consumption	140 mW
Insulation Initial Resistance	1000 MΩ
Contact Limiting Making Current	2 A
Coil Resistance	578 Ω
Contact Limiting Continuous Current	2 A
Insulation Creepage Between Contact and Coil	2.5 mm[.098 in]
Coil Type	Monostable
Contact Limiting Breaking Current	2 A
Contact Switching Load (Min)	10mA @ .2V
Contact Voltage Rating	220 VDC
Signal Relay Coil Power Rating (DC)	602 mW
Signal Relay Coil Voltage Rating	24 VAC
Signal Relay Contact Switching Voltage (Max)	220 VDC
Signal Relay Coil Magnetic System	Monostable, DC, Polarized
Body Features	
Insulation Special Features	2500V Initial Surge Withstand Voltage between Contacts & Coil
Weight	2.8 g[.0988 oz]
Contact Features	
Contact Plating Material	Gold
Contact Current Class	0 – 2 A
Contact Special Features	Bifurcated/Twin Contacts
Signal Relay Terminal Type	PCB-THT
Signal Relay Contact Current Rating	2 A
Signal Relay Contact Arrangement	2 Form C (CO)
Contact Material	AgNi+Au
Contact Number of Poles	2
Termination Features	
Termination Type	Through Hole
Mechanical Attachment	
Signal Relay Mounting Type	PCB-THT
Dimensions	
Width Class (Mechanical)	6 – 8 mm



Width	7.2 mm[.283 in]
Height	9.8 mm[.386 in]
Length Class (Mechanical)	14 – 16 mm
Insulation Clearance Between Contact and Coil	1.3 mm[.051 in]
Height Class (Mechanical)	9 – 10 mm
Length	14.5 mm[.571 in]
Insulation Clearance Class	0 – 2.5 mm
Usage Conditions	
Environmental Ambient Temperature (Max)	85 °C[85 °F]
Environmental Ambient Temperature Class	70 – 85°C
Operating Temperature Range	-40 – 85 °C
Operation/Application	
Performance Type	Standard
Packaging Features	

## **Product Compliance**

Packaging Method

For compliance documentation, visit the product page on TE.com>

EU RoHS Directive 2011/65/EU	Compliant
EU ELV Directive 2000/53/EC	Compliant
China RoHS 2 Directive MIIT Order No 32, 2016	No Restricted Materials Above Threshold
EU REACH Regulation (EC) No. 1907/2006	Current ECHA Candidate List: JUNE 2022 (224) Candidate List Declared Against: JUNE 2022 (224) Does not contain REACH SVHC
Halogen Content	BFR/CFR/PVC Free, but Br/Cl >900 ppm in other sources.
Solder Process Capability	Wave solder capable to 265°C

Box & Carton

#### Product Compliance Disclaimer

This information is provided based on reasonable inquiry of our suppliers and represents our current actual knowledge based on the information they provided. This information is subject to change. The part numbers that TE has identified as EU RoHS compliant have a maximum concentration of 0.1% by weight in homogenous materials for lead, hexavalent chromium, mercury, PBB, PBDE, DBP, BBP, DEHP, DIBP, and 0.01% for cadmium, or qualify for an exemption to these limits as defined in the Annexes of Directive 2011/65/EU (RoHS2). Finished electrical and electronic equipment products will be CE marked as required by Directive 2011/65/EU. Components may not be CE marked. Additionally, the part numbers that TE has identified as EU ELV compliant have a maximum concentration of 0.1% by weight in homogenous



materials for lead, hexavalent chromium, and mercury, and 0.01% for cadmium, or qualify for an exemption to these limits as defined in the Annexes of Directive 2000/53/EC (ELV). Regarding the REACH Regulation, the information TE provides on SVHC in articles for this part number is based on the latest European Chemicals Agency (ECHA) 'Guidance on requirements for substances in articles' posted at this URL: https://echa.europa.eu/guidance-documents/guidance-on-reach

# **Compatible Parts**



# Also in the Series | Axicom P2 Signal Relay



# **Documents**

**Product Drawings** 

V23079A1006B301

English

#### **CAD Files**

**Customer View Model** 

ENG\_CVM\_CVM\_1393788-2\_A.2d\_dxf.zip

English

3D PDF

3D

**Customer View Model** 

ENG\_CVM\_CVM\_1393788-2\_A.3d\_igs.zip

English

**Customer View Model** 

ENG\_CVM\_CVM\_1393788-2\_A.3d\_stp.zip

English

3D PDF



3D

**Customer View Model** 

ENG\_CVM\_CVM\_2-1393788-0\_G1.2d\_dxf.zip

English

**Customer View Model** 

ENG\_CVM\_CVM\_2-1393788-0\_G1.3d\_igs.zip

English

**Customer View Model** 

ENG\_CVM\_CVM\_2-1393788-0\_G1.3d\_stp.zip

English

By downloading the CAD file I accept and agree to the **Terms and Conditions** of use

### Datasheets & Catalog Pages

Transportation, Storage, Handling, Assembly and Testing of Axicom Through Hole Terminal (THT) Relays

English

Transportation, Storage, Handling, Assembly and Testing of AXICOM THT Relays

English

P2 Relay Datasheet

English

#### **Product Specifications**

Definitions, Handling, Processing, Testing and Use of Relays

English